## Home Of The Cast Iron Radiator





www.carronheating.co.uk
T: 01400 263 319 | E: sales@carronheating.co.uk

### Quality Backed With A Lifetime Guarantee

A great deal of skill and work goes into producing our range of over 50 different styles and heights of cast iron radiators, and we are enormously proud to declare that Carron has been awarded the ISO 9001:2015 accreditation for quality management. Our radiators also meet the rigorous standards set out in BS EN 442-2 and carry the UKCA marking.

Our radiators are assembled and finished by hand in Carron's Lincolnshire workshop and are subject to regular inspections, carried out at each stage throughout the process. Each section is sand cast using CNC moulds and 3D modelling techniques coupled with an efficient cast production line. The result provides a crisp, detailed decoration, which achieves a superior aesthetic quality.

On receiving a painted order, the sections are allocated and transferred to our specialist onsite paint facility. Here, the sections will receive their first layer of paint. Once dry, these sections are assembled using the correct configuration of mid-sections and leg sections to form the specified radiator. The assembled radiator will then enter a rigorous, high pressure testing process that exceeds that of normal water pressure found in UK domiciles.

Only when the radiator has passed testing, it will be transferred back to the onsite paint facility where a kaleidoscope of over 10,000 colours including Farrow & Ball, Little Greene, Cromadex, RAL or Roberson Liquid Metals can be selected. The finishing paint will then be applied and the final quality inspection is carried out before despatch.

Before following the same assembly and testing procedure as a painted order, a polished order will initially enter a deburring process using a combination of ceramic stones, porcelain stones and compounds. The sections will then be finished by hand to provide a superior hand burnished or satin polished appearance. At this point, there is an option to select an unlacquered finish or a low maintenance lacquered finish.

### Constant Warm Ambient Temperature

Carron traditional radiators are perfectly positioned between the heritage and charm of historic design and the pragmatic efficiency required of 21st century heating.

There is common misconception that cast iron radiators are inefficient and expensive to run compared to modern day counterparts, a point we'd argue. The cast iron sections retain heat for longer and gradually releases the warmth creating a constant warm ambient temperature. Thus, Carron radiators more than match the performance of present heating solutions.

These heating characteristics make them ideally suited to work alongside alternative fuel sources, such as ground source heat pumps and solar powered heating supplies. Cast iron is a robust material and its incredible longevity makes it an economical investment, sure to last several generations.

The added visual appeal and styling mean Carron radiators are at home in period homes and restoration projects but are by no means out of place in contemporary dwellings, industrial and cutting edge developments and decor. Our radiators come with a lifetime guarantee, such is the trust we have in the quality of work we produce.









Our Hand Burnished/Satin Polished finish is achieved by using abrasives to polish the surface of the Cast Iron. We then apply light oil to the radiator prior to despatch. This will require maintaining by reapplying the oil as required. Any contact with moisture should be avoided and therefore we do not recommend using this finish in bathrooms etc. An option to lacquer coat these finishes is available which negates the need for this maintenance.

Due to the limitation of the printing process/photography, please note that colours may vary from the actual painted finish. We recommend you request a free colour swatch prior to purchase. (Not available for Highlight Polish, Hand Burnished & Satin Polished Finishes.)

As each radiator is hand built and seal compression/machined faces vary slightly, measurements given are for guidance only and should not be used for the location of pipe work.

### Bespoke Finishes

Here at Carron we pride ourselves on the level of bespoke detailing and options we are able to provide. With our on-site paint and spray shop we can finish any radiator from a choice of over 10,000 colours and offer an expert colour matching service to attain even greater levels of customisation. We can also finish the radiators in a selection of product specific paints which come in a range of finishes, such as semi-gloss, full gloss and satin.

### Selection of Painted Finishes -



Satin Black











Eating Room Red



Parchment White



Farrow & Ball Oval Room Blue



French Grey



Mole's Breath

A wider range of branded paint colours are available, using the F&B Estate Eggshell finish or Little Greene Intelligent Eggshell

### Selection of Metallic Finishes





Roberson



Roberson Steel Grey



Hammered Gold



Roberson Regency Gold



Roberson Graphite



Graphite Grey



Roberson Bronze



Roberson Baroque



Foundry Grey



Roberson Old Silver



Roberson Pewter



Willow Green



Roberson Platinum



Silver Blush

A wider range of Roberson liquid metal metallic finishes are available, see www.robersonliquidmetal.co.uk

### Selection of Polished Finishes -



Hand Burnished



Satin Polished Optional lacquer coating available



Highlight Polish



Bare Metal



Renaissance Highlight

### Selection of Patina Finishes -



Antiqued Silver



Vintage Copper



Antiqued Silver



Antiqued



Antiqued Hammered Gold

### Selection of Hand Gilded Finishes



Gold Leaf Aged Black



Aburstig

Gold Leaf Aged



Copper Leaf & Verdigris





This ever popular traditional design has stood the test of time and has been manufactured for over a century.

The narrow profile of the 2 column radiator (also available in 3 column) make them ideally suited to areas within the home where space is limited like a hallway or landing. Only **70mm deep.** 

Available in over 10,000 painted colours including Farrow & Ball, Little Greene and Roberson Liquid Metals. Specialist finishes are also available in Hand Burnished, Satin Polished, Highlight and Antique.



Little Greene





More paint finishes on page 3







Buttermilk Height 615mm 2 Columns

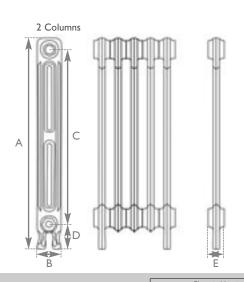


Foundry Grey Height 615mm 2 Columns



Antiqued French Grey Height 615mm 2 Columns





																			Elec	tric Heating Elem	ents
Codo	Section Height	\M/idth	Hojobt	Hojabe	\\/id+h		a 50	Delt		Weigh				,	(Suitable F	0/				1500W Output	2000W Output
Code	A (mm)	B (mm)	C (mm)	D (mm)	E (mm)	BTU's	Watts	BTU's	Watts	Empty	Filled	HAN103	HAN104	HAN205	HAN206	LD055	LD056	RTO035	Min sections	Min sections	Min sections
LD183/184	615	70	500	80	53	153	45	194	57	2.5	2.8	✓	✓	✓	✓	✓	<b>✓</b>	X	10 (27‡)	11 (33‡)	12 (44‡)





Height 735mm



More paint finishes on page 3



Ancient Breeze Height 735mm 3 Columns




Hammered Gold Height 735mm 3 Columns

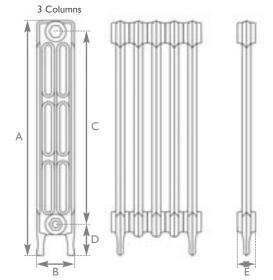



F&B Mouse's Back Height 735mm 3 Columns



Roberson Bronze Height 735mm 3 Columns







																			Elec	tric Heating Elem	ents
Codo	Hoight	\/\/idth	Section Height	Hoight	\/\/idth	Deit				Weigh	. ( 0/			Vall Stays	,	0,				1500W Output	2000W Output
Code	A (mm)	B (mm)	C (mm)	D (mm)	E (mm)	BTU's	Watts	BTU's	Watts	Empty	Filled	HAN103	HAN104	HAN205	HAN206	LD055	LD056	RTO035	Min sections	Min sections	Min sections
TCR022/023	735	120	600	102	61	283	83	359	105	5.25	6.09	✓	✓	✓	✓	✓	✓	✓	9 (14‡)	10 (18‡)	11 (24‡)



## Old Payers Graphia Gray Satis Black Foundry Gray Willow Graps

Old Pewter Height 810mm

Graphite Grey Height 760mm

Satin Black Height 660mm

Foundry Grey Height 460mm

Willow Green Height 325mm

More paint finishes on page 3

### The Victorian 4 Column

The Victorian 4 Column is the most popular cast iron radiator in the Carron range. It is available in **5 heights** including 325mm, 460mm, 660mm, 760mm and 810mm. This gives great flexibility when specifying your cast iron radiators to meet your heating requirements. These old school style radiators add a fantastic period feel to your property and offer superb value for money.

The Victorian 4 Column is custom built in sections and can be floor standing or wall mounted. Use our BTU calculator to work out how many sections are needed to heat your space effectively.

Available in **over 10,000 painted colours** and bespoke finishes.



F&B French Gray Height 810mm 4 Columns



Roberson Baroque Height 760mm 4 Columns




F&B Great White Height 660mm 4 Columns

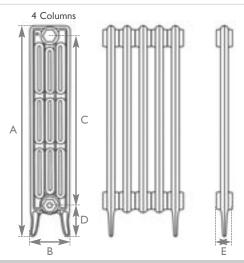


Foundry Grey Height 460mm 4 Columns



F&B Matchstick Height 325mm 4 Columns





																			Elec	tric Heating Elem	ents
Cada	Llaigha	Section Width	Llaigha	Llaidha	\ \ / : al a la		a 50		ta 60	Weigh	( 0)			,	(Suitable I	0/				1500W Output	2000W Output
Code	A (mm)	B (mm)	C (mm)	D (mm)	E (mm)	BTU's	Watts	BTU's	Watts	Empty	Filled	HAN103	HAN104	HAN205	HAN206	LD055	LD056	RTO035	Min sections	Min sections	Min sections
TBK126/127	325	145	205	80	50	139	41	175	51	3.2	3.7	✓	✓	✓	✓	✓	✓	✓	11 (29‡)	12 (37‡)	13 (49‡)
MAR060/061	460	140	300	105	61	185	54	232	68	3.8	4.4	✓	✓	✓	✓	✓	✓	✓	9 (22‡)	10 (28‡)	11 (37‡)
LD015/016	660	140	500	115	61	261	77	330	97	5.6	6.5	✓	✓	✓	✓	✓	✓	✓	9 (16‡)	10 (19‡)	11 (26‡)
MAR011/012	760	140	600	115	61	306	90	386	113	6.5	7.5	✓	✓	✓	✓	✓	✓	✓	9 (13‡)	10 (17‡)	11 (22‡)
LD013/014	810	160	640	120	61	355	104	451	132	8.0	9.2	✓	✓	✓	✓	✓	✓	✓	9 (12‡)	10 (14‡)	11 (19‡)









A traditional Victorian radiator which was first produced in America in the 1880s.

The traditional 6 Column Victorian radiator is available in **4 heights** including 365mm, 625mm, 740mm and 920mm. The variation in height makes the Victorian 6 Column ideal for restricted spaces sited under windowsills or large open spaces with its high heat output.

Select from **over 10,000 painted colours** including Farrow & Ball, Little Greene and Roberson Liquid Metals. Specialist finishes are also available in Hand Burnished, Satin Polished, Highlight and Antique.







Height 740mm

More paint finishes on page 3



Ancient Breeze Height 920mm 6 Columns



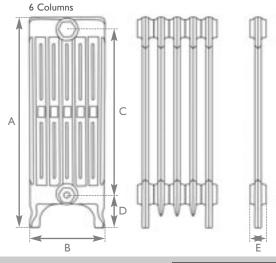
Satin Black Height 740mm 6 Columns



Roberson Silver Blush Height 625mm 6 Columns







																			Elec	tric Heating Elem	ents
Code					Section Width		a 50	Delt	a 60	Weigh	t (Kg)		١	Wall Stays	(Suitable I	itting)			1200W Output	1500W Output	2000W Output
Code	A (mm)	B (mm)	C (mm)	D (mm)	E (mm)	BTU's	Watts	BTU's	Watts	Empty	Filled	HAN103	HAN104	HAN205	HAN206	LD055	LD056	RTO035	Min sections	Min sections	Min sections
LD213/214	365	220	220	110	60	217	64	257	75	4.3	5.0	✓	✓	✓	✓	✓	✓	X	9 (19‡)	10 (23‡)	11 (31‡)
TBK112/113	625	220	480	105	52	360	105	460	135	10.1	11.2	✓	✓	✓	✓	✓	✓	X	11 (11‡)	11 (14‡)	12 (19‡)
LD208/209	740	220	600	105	60	440	129	561	165	9.3	10.5	✓	✓	✓	✓	✓	✓	X	9 (9‡)	10 (12‡)	11 (16‡)
LD078/079	920	215	790	95	58	559	164	644	189	11.0	12.4	✓	✓	✓	✓	✓	✓	X	10 (7‡)	10 (9‡)	11 (12‡)



Graphite Grey, Height 330mm

More paint finishes on page 3



Satin Black Height 330mm 9 Columns



Graphite Grey Height 330mm 9 Columns



Buttermilk Height 330mm 9 Columns



French Grey Height 330mm 9 Columns



Hammered Bronze Height 330mm 9 Columns

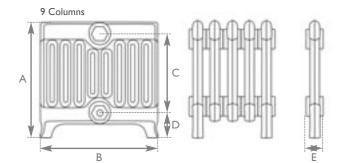


F&B Oval Room Blue Height 330mm 9 Columns

Right: Vintage Silver







																			Elec	tric Heating Elem	ents
Cada	Section Height	\ \ / : alala	Llaidhe	Llaigha	\		a 50	Delta		_	it (Kg)			,	(Suitable F	0/				1500W Output	2000W Output
Code	A (mm)	B (mm)	C (mm)	D (mm)	E (mm)	BTU's	Watts	BTU's	Watts	Empty	Filled	HAN103	HAN104	HAN205	HAN206	LD055	LD056	RTO035	Min sections	Min sections	Min sections
LD009/010	330	330	217	75	56	332	97	418	123	7.8	8.9	Х	Х	X	X	Χ	Х	X	10 (12‡)	11 (15‡)	12 (21‡)

(Electric Heating Elements) ‡Denotes the minimum number of sections required to achieve maximum heat output for the heating element. For the full range/finishes of electric heating elements, see page 81



### The Rathmell 2 Column

The Rathmell 2 Column is the latest addition to the contemporary Rathmell cast iron range. The design for this radiator is unique to the Carron range as it was designed by our in-house team who based this radiator on the Rathmell 4 Column, which was first created 4 years ago.

This radiator, although still traditional, brings a more modern look with the arched foot and the concave profile to the outer edge of the casting. Due to the narrow profile of the 2 columns, this radiator is suitable for hallways and thoroughfares, allowing more room within your home.

Available in over 10,000 painted colours and bespoke finishes.







Foundry Grey Height 1030mm



Graphite Grey Height 1030mm

More paint finishes on page 3



Height 1030mm

Satin Black Hammered Bronze Height 1030mm



Ancient Breeze Height 1030mm

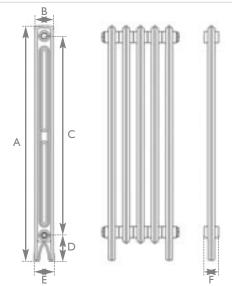


Height 1030mm



Height 1030mm





																				Elec	tric Heating Elem	ents
Code	I I a talled	\ A /: -I - I -	Section Height	I I at also	\ A /: .ll.	Decel	DCIC	a 50			Weigh				Vall Stays						1500W Output	2000W Output
Code	A (mm)	B (mm)	C (mm)	D (mm)	E (mm)	F (mm)	BTU's	Watts	BTU's	Watts	Empty	Filled	HAN103	HAN104	HAN205	HAN206	LD055	LD056	RTO035	Min sections	Min sections	Min sections
TBK137/138	1030	81	867	115	88	62	289	85	365	107	5.6	6.3	✓	✓	✓	✓	✓	Χ	✓	9 (14‡)	10 (18‡)	11 (24‡)





## The Rathmell 4 Column

Available in 3 different heights, this stylish cast iron radiator design features a curved top and crisp lines.

The Rathmell cast iron radiators feet are seamlessly incorporated and delicately shaped with an inner arch. These combine to give the Rathmell cast iron radiator a more contemporary feel than the traditional Victorian model.

Carron cast iron radiators include FREE UK Mainland delivery (Minimum spend and T&Cs apply) and are available in over 10,000 colours



Little Greene





Roberson Baroque Height 460mm

Roberson Renaissance Gold Height 665mm

Roberson Graphite Height 810mm

More paint finishes on page 3



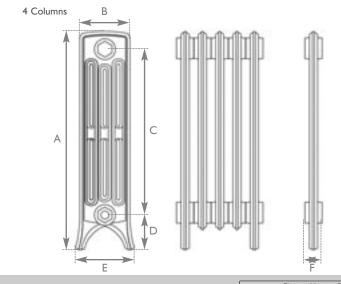
Hammered Bronze Height 810mm 4 Columns



Buttermilk Height 665mm 4 Columns



Antiqued French Grey Height 460mm 4 Columns



																				Elec	tric Heating Elem	ents
Codo	Hoight	\\/idth	∐oigh+	Haight	\\/idth	Section Depth		a 50			Weigh	( 0,			,	(Suitable l	0,			1200W Output	1500W Output	2000W Output
Code	A (mm)	B (mm)	C (mm)	D (mm)	E (mm)	F (mm)	BTU's	Watts	BTU's	Watts	Empty	Filled	HAN103	HAN104	HAN205	HAN206	LD055	LD056	RTO035	Min sections	Min sections	Min sections
TBK072/073	460	160	300	110	180	63	201	59	252	74	4.2	4.9	X	X	X	X	✓	✓	✓	9 (20‡)	10 (25‡)	11 (34‡)
TBK067/068	665	150	498	112	170	63	289	85	366	107	5.7	6.6	X	X	X	X	✓	✓	✓	9 (14‡)	10 (18‡)	11 (24‡)
TBK074/075	810	150	640	115	180	62	350	102	443	130	7.35	8.52	X	X	X	X	✓	✓	✓	9 (12‡)	10 (15‡)	11 (20‡)







Roberson Bronze Height 810mm

### The Rathmell 6 Column

Available in 2 different heights, this stylish cast iron radiator design features a curved top and crisp lines.

The Rathmell cast iron radiators feet are seamlessly incorporated and delicately shaped with an inner arch. These combine to give the Rathmell cast iron radiator a more contemporary feel than the traditional Victorian model.

Available in **over 10,000 painted colours** and bespoke finishes.



Little Greene



Vintage Copper Height 810mm 6 Columns




Ancient Breeze Height 810mm 6 Columns

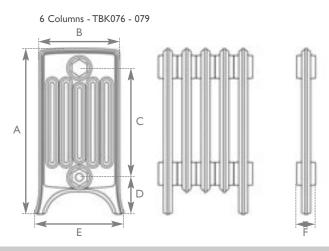


Roberson Fine Gold Height 460mm 6 Columns



Antiqued French Grey Height 460mm 6 Columns





																				Elec	tric Heating Elem	ents
Code	Llaidea	\ \ / : al a la	Llaidha	Llaidea	\ \ / : alala	Section Depth	2010	a 50	Delt			t (Kg)			,	(Suitable F	0/				1500W Output	2000W Output
Code	A (mm)	B (mm)	C (mm)	D (mm)	E (mm)	F (mm)	BTU's	Watts	BTU's	Watts	Empty	Filled	HAN103	HAN104	HAN205	HAN206	LD055	LD056	RTO035	Min sections	Min sections	Min sections
TBK076/077	460	220	300	105	240	63	280	82	351	103	5.8	6.7	X	X	X	X	✓	✓	X	9 (15‡)	10 (18‡)	11 (24‡)
TBK078/079	810	230	640	120	260	63	509	149	650	190	10.93	12.42	X	X	X	X	<b>√</b>	<b>√</b>	X	9 (8‡)	10 (10‡)	11 (13‡)





More paint finishes on page 3



Satin Black Height 340mm 9 Columns



Graphite Grey Height 340mm 9 Columns



Hammered Bronze Height 340mm 9 Columns



Willow Green Height 340mm 9 Columns



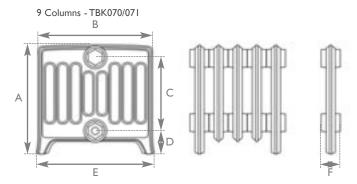
French Grey Height 340mm 9 Columns



Buttermilk Height 340mm 9 Columns







																				Elec	tric Heating Elem	ents
Codo	Section	\\/id+b	Hojabe	Hoight	\\/ideb	Donth	Delt				Weigh	,				(Suitable F	0/				1500W Output	2000W Output
Code	A (mm)	B (mm)	C (mm)	D (mm)	E (mm)	F (mm)	BTU's	Watts	BTU's	Watts	Empty	Filled	HAN103	HAN104	HAN205	HAN206	LD055	LD056	RTO035	Min sections	Min sections	Min sections
TBK070/071	340	340	215	77	350	62	348	102	440	129	6.5	7.6	Х	Х	Х	Х	Х	Х	Х	9 (12‡)	10 (15‡)	11 (20‡)





F&B Plummett Height 785mm

More paint finishes on page 3

### The Duchess 2 Column

The Duchess cast iron radiator comes in two heights, 590mm and 785mm and is one of our most popular models. The options of both floor standing and wall hung makes the Duchess 2 column a versatile cast iron radiator.

With its simple fresh appearance, it suits both traditional and contemporary properties and suits a wide range of painted finishes/hand burnished finishes which makes this a great choice for any room, any colour and any style of décor.

Follow Us On Social Media













Roberson Blackened Bronze Height 785mm



Ancient Breeze Height 785mm

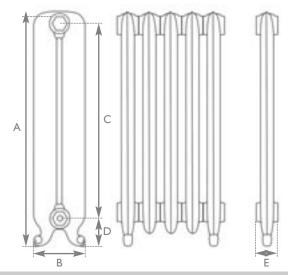


Graphite Grey Height 590mm



Willow Green Height 590mm





																			Elec	tric Heating Elem	ents
Code	Hoight	\/\/idth	Hoight	Hoight	Section Width	D 0.10	a 50	Delt		Weigh	( 0,			Vall Stays	`	0,			<u>'</u>	1500W Output	2000W Output
Code	A (mm)	B (mm)	C (mm)	D (mm)	E (mm)	BTU's	Watts	BTU's	Watts	Empty	Filled	HAN103	HAN104	HAN205	HAN206	LD055	LD056	RTO035	Min sections	Min sections	Min sections
TBK023/024	590	175	450	100	71	298	87	375	110	8.8	10.4	✓	✓	✓	✓	✓	✓	✓	8 (14‡)	9 (17‡)	10 (23‡)
TBK021/022	785	175	640	100	71	382	112	481	141	11.6	13.6	✓	✓	✓	✓	✓	✓	✓	8 (11‡)	9 (13‡)	10 (18‡)





Having a low profile making it ideal for conservatories or under low window sills, the Duchess 4 column is a floor standing only cast iron radiator available in 330mm high.

With its plain curved profile it suits a wide variety of applications, including traditional and contemporary properties.

The Duchess 4 column, looks fantastic in both metallic paint and polished options. This models design epitomises the 'traditional' cast iron radiator.

For our full range of accessories including valves, wall stays and bleed nipples see pages 72-79.





More paint finishes on page 3



Parchment White Height 330mm



Graphite Grey Height 330mm



Satin Black Height 330mm



F&B Skylight Height 330mm

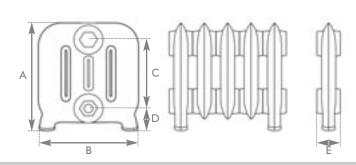


Antiqued French Grey Height 330mm



Hammered Bronze Height 330mm





																			Elec	tric Heating Elem	ents
Cada	Llaidea	\ \ / ; alala	Llaigha	Section Height	\A/: dala	Deid		Delt		Weigh				,	(Suitable F	0,				1500W Output	2000W Output
Code	A (mm)	B (mm)	C (mm)	D (mm)	E (mm)	BTU's	Watts	BTU's	Watts	Empty	Filled	HAN103	HAN104	HAN205	HAN206	LD055	LD056	RTO035	Min sections	Min sections	Min sections
TBK124/125	330	310	205	70	75	286	84	357	105	8.3	10.1	X	X	X	X	X	Χ	X	8 (14‡)	8 (18‡)	9 (24‡)





# Ancient Breeze Buttermilk Graphite Grey

Height 480mm

Height 620mm

lk Graphite Grey m Height 770mm

More paint finishes on page 3

### The Eton

The Eton's simplicity, with a design consisting of straight edges and a curved top, is the perfect fit for a range of environments. It is both visually stunning and highly functional.

Its plain design can be accentuated with the addition of a bespoke finish or looks stunning in the hand burnished finish.

Available in 3 heights including 480mm, 620mm and 770mm, the Eton cast iron radiator can be floor standing or wall mounted.

**Hand-assembled** and **rigorously tested** in Lincolnshire by **Master Craftsmen.** 



Aburstig Gold Leaf Height 770mm

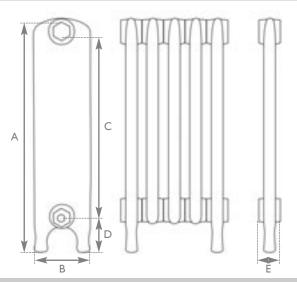


Roberson Silver Blush Height 620mm



F&B Pitch Black Height 480mm






																			Elec	tric Heating Elem	ents
Code	Section		Section Height				a 50	Delt	a 60	Weigh	t (Kg)		٧	Vall Stays	(Suitable I	Fitting)			1200W Output	1500W Output	2000W Output
Code	A (mm)	B (mm)	C (mm)	D (mm)	E (mm)	BTU's	Watts	BTU's	Watts	Empty	Filled	HAN103	HAN104	HAN205	HAN206	LD055	LD056	RTO035	Min sections	Min sections	Min sections
TBK118/119	480	150	340	100	66	182	53	231	68	6.7	7.7	✓	✓	✓	✓	✓	Χ	✓	9 (23‡)	9 (28‡)	10 (38‡)
TBK128/129	620	150	480	100	66	226	66	283	83	7.7	9.0	✓	✓	✓	✓	✓	Χ	✓	9 (18‡)	9 (23‡)	10 (30‡)
TBK120/121	770	150	630	100	66	272	80	343	100	9.0	10.7	✓	✓	✓	✓	✓	Χ	✓	9 (15‡)	9 (19‡)	10 (25‡)







### The Narrow Eton

With its slender profile, the Narrow Eton cast iron radiator, is a slim version of our classic designed Eton. At just 80mm deep, makes a great choice for hallways, corridors and spaces with restricted width. Its simple design fits both modern and period properties.

This floor standing only model with a height of 765mm, looks great in both painted and polished finishes.

Available in over 10,000 painted colours including Farrow & Ball, Little Greene and Roberson Liquid Metals. Specialist finishes are also available in Hand Burnished, Satin Polished and Antique.



Bone Height 765mm



Breeze Height 765mm



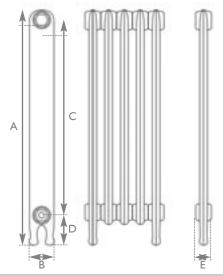
French Grey Height 765mm



Height 765mm







																			Elec	tric Heating Elem	ents
Codo	Hoight	\\/idth	Hojabe	Hoight	Section Width	Deit				0	t (Kg)			Vall Stays	*	0/				1500W Output	2000W Output
Code	A (mm)	B (mm)	C (mm)	D (mm)	E (mm)	BTU's	Watts	BTU's	Watts	Empty	Filled	HAN103	HAN104	HAN205	HAN206	LD055	LD056	RTO035	Min sections	Min sections	Min sections
TBK122/123	765	80	603	100	50	173	51	218	64	4.7	5.3	✓	✓	✓	✓	<b>√</b>	<b>√</b>	Χ	11 (24‡)	12 (29‡)	13 (39‡)





## Ancient Breeze

Parchment White Height 610mm

Height 795mm More paint finishes on page 3


### The Princess

The shallow depth of 125mm make the Princess cast iron radiator ideal for hallways or similar narrow thoroughfares which spacing is critical. With a variety of heights to choose from, 460mm, 610mm and 795mm makes it easier to achieve the correct BTU's for the room being heated.

This popular model of radiator, works well in a wide section of colours and finishes such as hand burnished, painted or in one of our specialised metallic paints. This radiator can also be wall or floor mounted.



Little Greene



Lulworth Blue Height 795mm



Height 795mm



French Grey Height 610mm

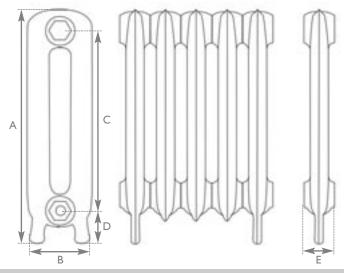


Hand Burnished Height 460mm



Foundry Grey Height 460mm





																			Elec	tric Heating Elem	ents
Code	Section   Section   Section   Section   Section   Delta 50   Delta 60   Weight (Kg)   Height   Heigh													,	(Suitable l	0,				1500W Output	2000W Output
Code	A (mm)	B (mm)	C (mm)	D (mm)	E (mm)	BTU's	Watts	BTU's	Watts	Empty	Filled	HAN103	HAN104	HAN205	HAN206	LD055	LD056	RTO035	Min sections	Min sections	Min sections
TBK102/103	460	125	300	105	76	171	50	213	62	5.3	6.2	✓	✓	✓	✓	✓	✓	✓	8 (24‡)	8 (30‡)	9 (40‡)
TBK104/105	610	125	450	105	75	226	66	281	83	7.8	8.8	✓	✓	✓	✓	✓	✓	✓	8 (18‡)	8 (23‡)	9 (30‡)
TBK106/107	795	125	640	105	76	315	92	397	116	9.3	11.9	✓	✓	<b>√</b>	<b>√</b>	<b>√</b>	✓	✓	8 (13‡)	8 (16‡)	9 (22‡)







Carron Colour Range Height 750mm

### The Peerless 2 Column

With sharp lines combined with a curved top, the Peerless cast iron radiator provides a very contemporary design.

The depth helps provide a significant heat output and the cast iron ensures the heat is retained long after the heating system has been switched off.

The Peerless lends itself to a multitude of colours and finishes. **Select from over 10,000 colour options.** 

See page 3 or www.carronheating.co.uk for more finishes.



Hammered Bronze Height 750mm



Antiqued French Grey Height 750mm

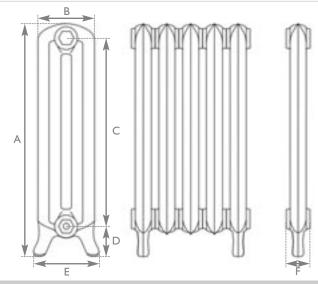


Willow Green Height 550mm



F&B Pale Hound Height 550mm





																				Elec	tric Heating Elem	ents
Code	Llaidea	\	Llaidea	Llaidea	\ \ / : alala	Section Depth	20.0	a 50			Weigh	( 0/			,	(Suitable l	0/				1500W Output	2000W Output
Code	A (mm)	B (mm)	C (mm)	D (mm)	E (mm)	F (mm)	BTU's	Watts	BTU's	Watts	Empty	Filled	HAN103	HAN104	HAN205	HAN206	LD055	LD056	RTO035	Min sections	Min sections	Min sections
TBK108/109	550	190	400	100	215	77	284	83	355	104	9.1	10.8	✓	✓	✓	✓	✓	✓	✓	8 (14‡)	8 (18‡)	9 (24‡)
TBK110/111	750	190	600	100	215	77	398	117	503	148	11.9	14.3	✓	<b>✓</b>	✓	<b>✓</b>	<b>√</b>	✓	✓	8 (10‡)	8 (13‡)	9 (17‡)





Inspired by the Art Nouveau movement, the Liberty cast iron radiator makes a superb statement piece within any décor but without a dominating floral pattern. Embracing the essence of this style with the flowing lines and detailed foot, the Liberty cast iron radiator is a versatile choice looking good in both painted and polished finishes.

Also available as a 2 column model.

Carron cast iron radiators include **FREE UK Mainland delivery** (Minimum spend and T&Cs apply)





Parchment White Height 645mm

More paint finishes on page 3



Ancient Breeze Height 645mm



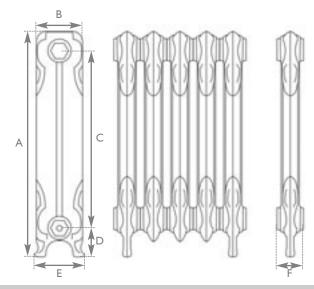
Antiqued French Grey Height 645mm



Roberson Bronze Height 645mm



Hammered Bronze Height 645mm



		Elec	tric Heating Elem	ents
Section Section Section Section Section Section Section Delta 50 Delta 60 Weight (Kg) Wall Stays (Suitable Fitting)  Code Height Width Height Height Depth			1500W Output	2000W Output
A (mm) B (mm) C (mm) D (mm) E (mm) F (mm) BTU's Watts BTU's Watts Empty Filled HAN103 HAN104 HAN205 HAN206 LD055 LD056	6 RTO035	Min sections	Min sections	Min sections
TBK044/045 645 135 500 95 145 81 300 88 374 110 7.2 9.3 ✓ ✓ ✓ ✓ ✓ ✓	✓	7 (14‡)	8 (17‡)	9 (23‡)





## The Liberty 2 Column

Inspired by the Art Nouveau movement, the Liberty cast iron radiator makes a superb statement piece within any décor but without a dominating floral pattern. Embracing the essence of this style with the flowing lines and detailed foot, the Liberty cast iron radiator is a versatile choice looking good in both painted and polished finishes.

Also available as a 1 column model.

Recommended in Satin or Highlight Polish.

Follow Us On Social Media















Gold Leaf Italian Aged Red Height 865mm

More paint finishes on page 3



Highlight Polish Height 865mm



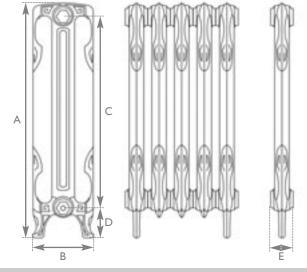
Willow Green Height 865mm



Foundry Grey Height 865mm



Gold Leaf Aged Black Height 865mm



																			Elec	tric Heating Elem	ents
Cada	Llaidea	\ \ / : alala	Llaigha	Llaidea	Section Width	Deit		Delt		Weigh	( 0/			Wall Stays	*	0,				1500W Output	2000W Output
Code	A (mm)	B (mm)	C (mm)	D (mm)	E (mm)	BTU's	Watts	BTU's	Watts	Empty	Filled	HAN103	HAN104	HAN205	HAN206	LD055	LD056	RTO035	Min sections	Min sections	Min sections
TBK042/043	865	220	700	120	81	537	157	685	201	14.3	18.0	✓	✓	<b>✓</b>	✓	✓	✓	✓	7 (8‡)	8 (10‡)	9 (13‡)







The Dragonfly Cast iron radiator epitomises organic Art Nouveau design. Featuring lily pads, bull rushes, and as the radiator name suggests, dragonflies, this cast iron radiator boasts a unique ornate feet detail. An impressive output of 462 BTU's per section make this 790mm cast iron radiator great performer as well as aesthetically pleasing.

The extensive detail on this cast iron radiator is further enhanced by selecting our specialist patina finish, antique French grey.

Available in **over 10,000 painted colours** and bespoke finishes.





Highlight Polish Height 790mm




Satin Polished Height 790mm

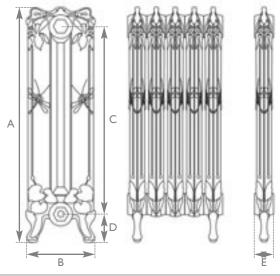


Roberson Royal Gold Height 790mm



Hammered Bronze Height 790mm





																			Elec	tric Heating Elem	ents
Codo	Section	\\/idth	Hojabe	Hojabe	\\/ideb	Deit				0	t (Kg)			Vall Stays	`	0/				1500W Output	2000W Output
Code	A (mm)	B (mm)	C (mm)	D (mm)	E (mm)	BTU's	Watts	BTU's	Watts	Empty	Filled	HAN103	HAN104	HAN205	HAN206	LD055	LD056	RTO035	Min sections	Min sections	Min sections
TBK046/047	790	225	620	105	85	462	136	578	169	12.2	15.1	✓	✓	✓	✓	✓	✓	✓	7 (9‡)	8 (11‡)	8 (15‡)







With its strong geometric forms, bring a touch of 1930s glamour to your home with the Deco cast iron radiator. The subtle Art Deco detailing transforms this radiator into an elegant option to some of our more highly decorative models and can suit a more minimalist setting.

Available in two heights of 585mm and 795mm, this model it suitable for both floor and wall mounting.

Select from **over 10,000 painted colours** and bespoke finishes.



Little Greene

Roberson Liquid Metals





Roberson Pewter Height 585mm & 795mm







Vellum Height 795mm

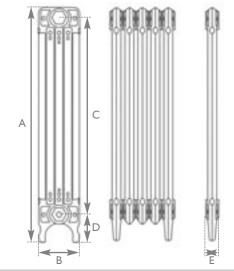


Roberson Old Silver Height 585mm



More paint finishes on page 3

Borrowed Light Height 585mm



																			Elec	tric Heating Elem	ents
Code					Section Width		a 50	Delt	a 60	Weigh	t (Kg)		\	Wall Stays	(Suitable F	itting)			1200W Output	1500W Output	2000W Output
Code	A (mm)	B (mm)	C (mm)	D (mm)	E (mm)	BTU's	Watts	BTU's	Watts	Empty	Filled	HAN103	HAN104	HAN205	HAN206	LD055	LD056	RTO035	Min sections	Min sections	Min sections
TBK050/051	585	140	450	100	52	202	59	253	74	5.2	6.3	✓	✓	✓	✓	X	Χ	✓	11 (20‡)	11 (25‡)	12 (34‡)
TBK048/049	795	140	660	100	52	267	78	337	99	7.1	8.4	✓	✓	✓	✓	Χ	Χ	✓	11 (15‡)	11 (19‡)	12 (26‡)







More paint finishes on page 3

### The Daisy

With the daisy design organically growing from scroll detailed feet, combined with the arched top adorned with further daisy and ribbon detail, it's of no surprise the Daisy cast iron radiator is our most popular decorative design.

French in origin and dating from the 1890s the Daisy cast iron radiator is available in two heights, 595mm and 780mm making it a versatile radiator for use throughout the home.

Available in over 10,000 painted colours and bespoke finishes.



Little Greene









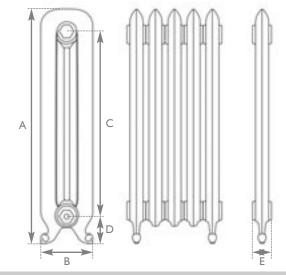
F&B Stone Blue Height 780mm




Foundry Grey Height 595mm



Buttermilk Height 595mm



																			Elec	tric Heating Elem	ents
Cada	Llaidea	\ \ / ; alala	Llaigha	Llaigha	Section Width	20.0	a 50	Delt			t (Kg)			Wall Stays	*	0/				1500W Output	2000W Output
Code	A (mm)	B (mm)	C (mm)	D (mm)	E (mm)	BTU's	Watts	BTU's	Watts	Empty	Filled	HAN103	HAN104	HAN205	HAN206	LD055	LD056	RTO035	Min sections	Min sections	Min sections
TBK086/087	595	175	400	110	66	270	79	338	99	8.6	10.1	✓	✓	✓	✓	✓	✓	✓	9 (15‡)	9 (19‡)	10 (25‡)
TBK084/085	780	175	600	95	66	362	106	456	134	11.3	13.3	✓	✓	<b>✓</b>	✓	<b>√</b>	<b>√</b>	<b>✓</b>	9 (11‡)	9 (14‡)	10 (19‡)







More paint finishes on page 3

# The Verona

The versatile Verona cast iron radiator was originally manufactured in Massachusetts – USA by the revered American Radiator Company. The sections are heavily detailed with cherubs, dragons and lions and are entwined with vine leaves.

Using bespoke finishes such as antiqued French grey or selecting one of the burnished options further highlight this cast iron radiators superb detail.

For our full range of accessories including **valves**, **wall stays** and **bleed nipples** see pages 72-79.



Roberson Old Silver Height 800mm



Highlight Polish Height 800mm

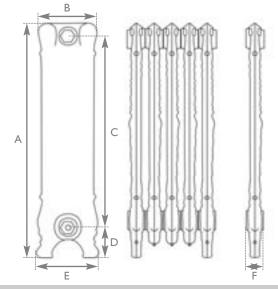


Gold Leaf Aged Black Height 800mm



Height 800mm





																				Elec	tric Heating Elem	ents
Code	Llaidea	\	Llaigha	Llaidea	\ \ / : alala	Section Depth	DCIO				Weigh	( 0/			,	(Suitable I	0/				1500W Output	2000W Output
Code	A (mm)	B (mm)	C (mm)	D (mm)	E (mm)	F (mm)	BTU's	Watts	BTU's	Watts	Empty	Filled	HAN103	HAN104	HAN205	HAN206	LD055	LD056	RTO035	Min sections	Min sections	Min sections
LD005/006	800	200	640	110	215	62	384	112	488	143	14.3	16.5	✓	✓	✓	✓	Χ	Х	✓	9 (11‡)	10 (13‡)	11 (18‡)









More paint finishes on page 3

## The Ribbon 2 Column

The 2 column Ribbon is available in 3 heights and features a Celtic band pattern gracefully flowing down the radiator.

Originally manufactured by the American Radiator Company, circa 1880, originals of this model can be typically found in churches throughout the world.

If a higher heat output is required we also offer the Ribbon 4 column radiator.

Available in over 10,000 painted colours including Farrow & Ball, Little Greene and Roberson Liquid Metals. Specialist finishes are also available in Hand Burnished, Satin Polished, Highlight and Antique.



Ancient Breeze Height 795mm 2 Columns

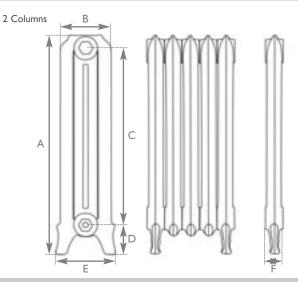


F&B Pigeon Height 650mm 2 Columns



Vellum Height 500mm 2 Columns





																				Elec	tric Heating Elem	ents
Code	Hoight	\\/idth	∐oight	∐oight.	\A/idth	Section Depth		a 50			Weigh	( 0,			,	(Suitable l	0/			1200W Output	1500W Output	2000W Output
Code	A (mm)	B (mm)	C (mm)	D (mm)	E (mm)	F (mm)	BTU's	Watts	BTU's	Watts	Empty	Filled	HAN103	HAN104	HAN205	HAN206	LD055	LD056	RTO035	Min sections	Min sections	Min sections
TBK132/133	500	185	340	110	215	67	227	67	282	83	8.3	10.0	✓	✓	✓	✓	✓	✓	X	9 (18‡)	9 (22‡)	10 (30‡)
TBK116/117	650	185	485	110	215	67	298	87	371	109	10.9	12.9	✓	✓	✓	✓	✓	✓	X	9 (14‡)	9 (17‡)	10 (23‡)
TBK134/135	795	185	630	110	215	67	388	114	490	144	11.8	14.6	<b>✓</b>	✓	✓	✓	✓	<b>✓</b>	X	9 (11‡)	9 (13‡)	10 (18‡)







The 4 column Ribbon is available in 2 heights and features a Celtic band pattern gracefully flowing down the radiator.

Originally manufactured by the American Radiator Company, circa 1880, originals of this model can be typically found in churches throughout the world.

Carron cast iron radiators include FREE UK Mainland delivery (Minimum spend and T&Cs apply)





More paint finishes on page 3



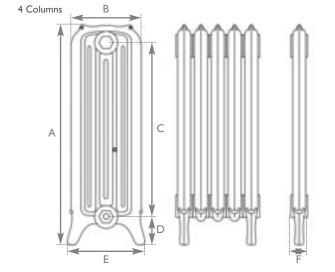




Height 530mm



Hand Burnished Height 530mm



																				Elec	tric Heating Elem	ents
Code					Section Width		Delt	a 50	Delt	a 60	Weigh	t (Kg)		١	Wall Stays	(Suitable F	itting)			1200W Output	1500W Output	2000W Output
Code	A (mm)	B (mm)	C (mm)	D (mm)	E (mm)	F (mm)	BTU's	Watts	BTU's	Watts	Empty	Filled	HAN103	HAN104	HAN205	HAN206	LD055	LD056	RTO035	Min sections	Min sections	Min sections
TBK114/115	530	260	350	110	285	71	379	$\equiv$	479	140	11.36	13.01	<b>✓</b>	✓	<b>✓</b>	✓	✓	<b>√</b>	X	8 (11‡)	9 (14‡)	10 (18‡)
TBK130/131	810	265	630	112	290	71	579	170	740	217	19.2	22.0	✓	✓	✓	✓	✓	<b>✓</b>	X	8 (7‡)	9 (9‡)	10 (12‡)







Height 985mm

#### The Antoinette

The Antoinette cast iron radiator with its French Chateau styling makes the ideal statement piece whilst offering an impressive sectional BTU of 425. The intricate detail on this cast iron radiator lends itself perfectly for the hand burnished finish offered by Carron.

Our tallest decorative cast iron radiator at 985mm high, is only 155mm in depth and floor standing making the Antoinette suitable for all rooms including hallways.

Available in over 10,000 painted colours including Farrow & Ball, Little Greene and Roberson Liquid Metals. Specialist finishes are also available in Hand Burnished, Satin Polished, Highlight and Antique.



Graphite Grey Height: 985mm



Roberson Pale Gold Height: 985mm

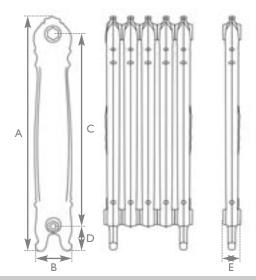


F&B Mouse's Back Height: 985mm



Height: 985mm





																			Elec	tric Heating Elem	ents
Code	Llaidea	\ \ / : alala	Llaidea	Llaidea	Section Width	Deid		Delt		Weigh	( 0/			Vall Stays	*	0,				1500W Output	2000W Output
Code	A (mm)	B (mm)	C (mm)	D (mm)	E (mm)	BTU's	Watts	BTU's	Watts	Empty	Filled	HAN103	HAN104	HAN205	HAN206	LD055	LD056	RTO035	Min sections	Min sections	Min sections
LD180/181	985	155	790	125	76	425	125	538	158	14.1	16.3	✓	✓	✓	✓	✓	✓	X	8 (10‡)	8 (12‡)	9 (16‡)









More paint finishes on page 3

#### The Churchill

Originally the Churchill cast iron radiator style was heavily featured in government buildings. Due to its extraordinary high BTU output, up to 591 BTU's per section, making this cast iron radiator perfect for heating larger rooms.

Dating from the 1880s, this robust highly functional design is available in 2 heights, 670mm and 975mm. With its industrial styling, metallic painted finishes complete the look.

For our full range of accessories including valves, wall stays and bleed nipples see pages 72-79.



F&B House White Height 975mm



Foundry Grey Height 975mm

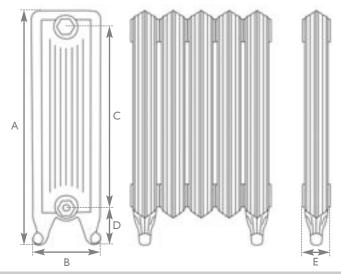


Roberson Pewter Height 670mm



Vintage Copper Height 670mm





																			Elec	tric Heating Elem	ents
Code	Section				Section Width		a 50	Delt	a 60	Weigh	t (Kg)		١	Wall Stays	(Suitable F	Fitting)			1200W Output	1500W Output	2000W Output
Code	A (mm)	B (mm)	C (mm)	D (mm)	E (mm)	BTU's	Watts	BTU's	Watts	Empty	Filled	HAN103	HAN104	HAN205	HAN206	LD055	LD056	RTO035	Min sections	Min sections	Min sections
LD080/081	670	195	500	115	76	431	126	532	156	14.9	17.3	✓	✓	✓	✓	✓	✓	X	8 (10‡)	8 (12‡)	9 (16‡)
LD082/083	975	195	790	140	80	591	173	755	221	24.6	28.5	✓	✓	✓	✓	✓	✓	X	7 (7‡)	8 (9‡)	9 (12‡)





# The Rococo 1 Column

With 6 models across the range, the Rococo cast iron radiator comes in a choice of 660mm and 950mm single columns, ideal for narrow spaces such as hallways, 560mm and 960mm 2 columns and 460mm and 780mm 3 columns, great for when heating larger rooms.

With such variety available, this allows the option to complete a whole project with one radiator style.

Bring out the beauty of the decoration by utilising the burnished or patina finishes.

Follow Us On Social Media













Hand Burnished Height 950mm



Vintage Copper Height 660mm



Vellum Height 950mm I Column



Foundry Grey Height 950mm I Column

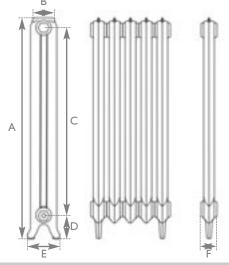


Antiqued Willow Green Height 660mm I Column



More paint finishes on page 3

Highlight Polish Height 660mm I Column



																				Elec	tric Heating Elem	ents
Code	Hoight	\\/idth	Hoight	Hoight	\\/idth	Section Depth	2010	a 50			Weigh	( 0/			Wall Stays	,	0/				1500W Output	2000W Output
Code	A (mm)	B (mm)	C (mm)	D (mm)	E (mm)	F (mm)	BTU's	Watts	BTU's	Watts	Empty	Filled	HAN103	HAN104	HAN205	HAN206	LD055	LD056	RTO035	Min sections	Min sections	Min sections
LD221/222	660	115	500	110	140	75	237	69	297	87	8.1	10.1	✓	✓	✓	✓	✓	✓	✓	8 (17‡)	8 (22‡)	9 (29‡)
LD217/218	950	115	790	110	140	75	329	96	410	120	10.8	12.1	✓	✓	✓	✓	✓	✓	✓	8 (12‡)	8 (16‡)	9 (21‡)







With 6 models across the range, the Rococo cast iron radiator comes in a choice of 660mm and 950mm single columns, ideal for narrow spaces such as hallways, 560mm and 960mm 2 columns and 460mm and 780mm 3 columns, great for when heating larger rooms.

With such variety available, this allows the option to complete a whole project with one radiator style.

Bring out the beauty of the decoration by utilising the burnished or patina finishes.



Little Greene

Roberson Liquid Metals





Hammered Gold Height 960mm



Highlight Polish Height 560mm

leight 560mm

More paint finishes on page 3



Hand Burnished Height 960mm 2 Columns



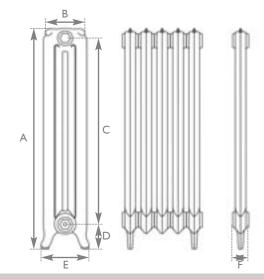
F&B Mole's Breath Height 960mm 2 Columns



Roberson Autumn Gold Height 560mm 2 Columns



Antiqued F&B Eating Room Red Height 560mm 2 Columns



																				Elec	tric Heating Elem	ents
Code	Hoight	\M/id+h	Hojabe	Hojabe	\A/idth	Section Depth		a 50		a 60	- 0	t (Kg)			Vall Stays	(	0)				1500W Output	2000W Output
Code	A (mm)	B (mm)	C (mm)	D (mm)	E (mm)	F (mm)	BTU's	Watts	BTU's	Watts	Empty	Filled	HAN103	HAN104	HAN205	HAN206	LD055	LD056	RTO035	Min sections	Min sections	Min sections
LD232/233	560	185	400	110	205	73	288	85	361	106	8.0	9.5	✓	✓	✓	✓	✓	✓	✓	8 (14‡)	9 (18‡)	9 (24‡)
TBK088/089	960	185	790	110	205	76	489	143	616	181	16.6	19.4	✓	✓	✓	✓	✓	✓	✓	7 (8‡)	8 (10‡)	9 (14‡)

51



# Hand Heig



Hand Burnished Height 460mm

More paint finishes on page 3

## The Rococo 3 Column

With 6 models across the range, the Rococo cast iron radiator comes in a choice of 660mm and 950mm single columns, ideal for narrow spaces such as hallways, 560mm and 960mm 2 columns and 460mm and 780mm 3 columns, great for when heating larger rooms.

With such variety available, this allows the option to complete a whole project with one radiator style.

Bring out the beauty of the decoration by utilising the burnished or patina finishes.

Carron cast iron radiators include **FREE UK Mainland delivery** (Minimum spend and T&Cs apply)



Highlight Polish Height 780mm 3 Columns



Antiqued French Grey Height 780mm 3 Columns

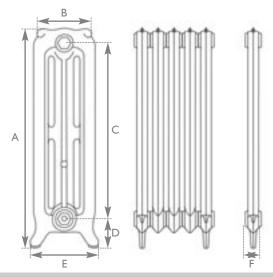


F&B Brassica Height 460mm 3 Columns



Parchment White Height 460mm 3 Columns





																				Elec	tric Heating Elem	ents
Code	Llaidea	\ \ / : dala	Llaidea	Llaigha	\ \ / : alala	Section Depth		a 50			Weigh	. ( 0/			,	(Suitable I	0/				1500W Output	2000W Output
Code	A (mm)	B (mm)	C (mm)	D (mm)	E (mm)	F (mm)	BTU's	Watts	BTU's	Watts	Empty	Filled	HAN103	HAN104	HAN205	HAN206	LD055	LD056	RTO035	Min sections	Min sections	Min sections
TBK065/066	460	225	280	110	250	75	289	85	362	106	9.6	10.7	✓	✓	✓	✓	✓	✓	✓	8 (14‡)	8 (18‡)	9 (24‡)
LD030/031*	780	225	600	110	250	66	467	137	592	174	15.2	17	✓	✓	✓	✓	✓	<b>√</b>	✓	9 (9‡)	9 (11‡)	10 (15‡)







More paint finishes on page 3

# The Chelsea

The design was originally commissioned for Chelsea Barracks officers mess, circa 1900. The Chelsea cast iron radiator is elaborately decorated with a flowing leaf design and embellished with a rose detail on the both the outer leg sections and the inlet bushings. Selecting an antique patina or the highlight polish can be used to further enhance this unique cast iron radiator.

This unusual design would make a statement in any room and with a height of 675mm would fit under most window sills.

For our full range of accessories including valves, wall stays and bleed nipples see pages 72-79.





F&B Pavilion Gray Height 675mm

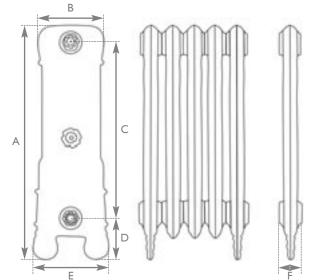


F&B Oval Room Blue Height 675mm



Roberson Regency Gold Height 675mm





																				Elec	tric Heating Elem	ents
Code	Llaidea	\	Llaidha	Llaigha	\ \ / : alala	Section Depth	DCIG				Weigh	( 0/			,	(Suitable I	0/				1500W Output	2000W Output
Code	A (mm)	B (mm)	C (mm)	D (mm)	E (mm)	F (mm)	BTU's	Watts	BTU's	Watts	Empty	Filled	HAN103	HAN104	HAN205	HAN206	LD055	LD056	RTO035	Min sections	Min sections	Min sections
LD063/064	675	195	500	125	220	66	338	99	426	125	13.3	14.8	✓	✓	✓	✓	Х	✓	✓	9 (12‡)	9 (15‡)	10 (20‡)









Hand Burnished Height 980mm

More paint finishes on page 3

#### The Orleans

The fluid lines inspired by the Art Nouveau movement ensure this cast iron radiator will make a statement in any room. With a height of 980mm, this impressive radiator provides an exceptional heat output of 468 BTU's per section making it the perfect choice for heating larger spaces. This model can be used as either floor standing or wall mounted.

Accentuate the detail further by choosing from our antiqued patina finish or the extravagant hand burnished.

Carron cast iron radiators include **FREE UK Mainland delivery** (Minimum spend and T&Cs apply)



Antiqued Hammered Gold Height 980mm




F&B Shadow White Height 980mm

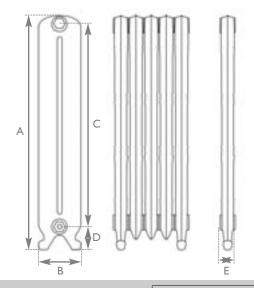


Roberson Steel Grey Height 980mm



Vellum Height 980mm





					Elec	tric Heating Eleme	ents
Section Sectio	idth Deita 30	- 6 - ( 6/	Wall Stays (Suitable	0/		1500W Output	2000W Output
A (mm) B (mm) C (mm) D (mm) E (	mm) BTU's Watts BTU's Wa	tts Empty Filled HANIO	3 HAN104 HAN205 HAN206	6 LD055 LD056 RTO03.	Min sections	Min sections	Min sections
LD236/237 980 175 840 100	55 468 137 593 17	<sup>7</sup> 4 17.3 20.0 ✓	✓ ✓ ✓	✓ ✓ X	9 (9‡)	9 (11‡)	10 (15‡)







The subtle pattern detail with symmetrical vertical lines, create a contemporary feel to the Tuscany cast iron radiator. The concave section profile and the curvature of the top makes this suitable for both modern and period settings. Suiting the darker range of the paint palette, this elegant cast iron radiator would prove a great addition to any room.

This radiator can be either floor standing or wall mounted, available in a height of 765mm commanding a BTU output of 372 per section.

Follow Us On Social Media















F&B Parma Gray Height 765mm

More paint finishes on page 3







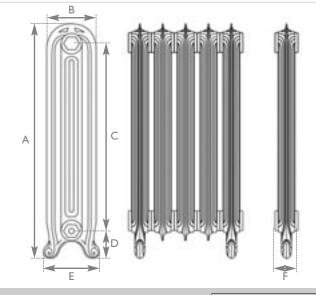
Antiqued French Grey Height 765mm



Hammered Bronze Height 765mm



Roberson Warm Platinum Height 765mm



																				Elec	tric Heating Elem	ents
Code	Section	\ A /: -l - l -	I I a tale a	I I at all a	\ A /: .ll.	Decale	DCIO	ta 50			Weigh					(Suitable F				1200W Output	1500W Output	2000W Output
Code	A (mm)	B (mm)	C (mm)	D (mm)	E (mm)	F (mm)	BTU's	Watts	BTU's	Watts	Empty	Filled	HAN103	HAN104	HAN205	HAN206	LD055	LD056	RTO035	Min sections	Min sections	Min sections
TBK040/04	765	160	600	100	180	77	372	109	468	137	8.6	10.4	✓	✓	✓	✓	✓	✓	✓	8 (11‡)	8 (14‡)	9 (18‡)





Buttermilk Height 1910mm 2 Columns, 6 sections

French Grey Height 1910mm 2 Columns, 8 sections



Height 1910mm 2 Columns, 10 sections



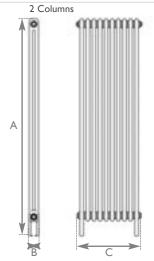


Height 1910mm 3 Columns, 8 sections



**RAL 9007** Height 1910mm





, 8 sections	3 Columns, 10 section
3 Colum	ns
A .	40000000
A	
0	(IIIIIIIIIIIII)
Y T	
*	<b>←</b>
R	C

Code	Number	Number	Height	Depth	Width	Inlet Size	Delt	a 50	Delt	a 60	Weigh	nt (Kg)		١	Wall Stays	(Suitable Fi	itting)		
Code	Columns		A (mm)	B (mm)	C (mm)		BTU's	Watts	BTU's	Watts	Empty	Filled	HAN103	HAN104	HAN205	HAN206	LD055	LD056	RTO035
TOW205	2	6	1910	68	284	15mm / 1/2"	2571	754	3250	953	20.2	29.2	✓	✓	✓	✓	✓	X	X
TOW206	2	8	1910	68	372	15mm / 1/2"	3431	1006	4337	1272	27.0	39.0	✓	✓	<b>✓</b>	✓	✓	X	X
TOW207	2	10	1910	68	460	15mm / 1/2"	4286	1257	5418	1589	33.7	48.7	✓	✓	✓	✓	✓	X	X
TOW213	3	6	1910	100	287	15mm / 1/2"	3219	944	4069	1193	30.1	43.3	✓	✓	<b>✓</b>	✓	✓	X	X
TOW214	3	8	1910	100	376	15mm / 1/2"	4293	1259	5426	1591	40.2	57.7	✓	✓	✓	✓	✓	X	X
TOW215	3	10	1910	100	465	15mm / 1/2"	5367	1574	6784	1990	50.2	72.1	✓	✓	✓	✓	✓	Χ	X





TOW200 Vellum Height 710mm 2 Columns, 10 sections



TOW201 RAL 9022 Height 710mm 2 Columns, 13 sections



TOW202 RAL 6021 Height 710mm 2 Columns, 17 sections



TOW203 RAL 5003 Height 710mm 2 Columns, 22 sections



TOW204 RAL 9017 Height 710mm 2 Columns, 26 sections



TOW208 Parchment White Height 710mm 3 Columns, 10 sections



TOW209 RAL 6019 Height 710mm 3 Columns, 13 sections



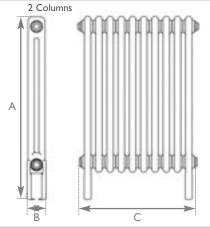
TOW210 RAL 3018 Height 710mm 3 Columns, 17 sections

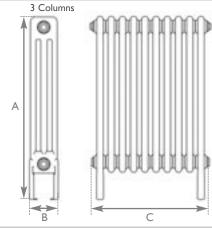


RAL 4009 Height 710mm 3 Columns, 22 sections



RAL 7021 Height 710mm 3 Columns, 26 sections





Code	Number	-6	Height	Depth	Width	Inlet Size	Delt	a 50	Delt	a 60	Weigh	nt (Kg)			Wall Stays	(Suitable F	itting)			Electric Heating Element
Code	Columns		A (mm)	B (mm)	C (mm)	mice Size	BTU's	Watts	BTU's	Watts	Empty	Filled	HAN103	HAN104	HAN205	HAN206	LD055	LD056	RTO035	1200W Output
TOW200	2	10	710	68	460	15mm / 1/2"	1582	464	2000	586	12.7	18.3	✓	✓	✓	✓	✓	X	X	X
TOW201	2	13	710	68	592	15mm / 1/2"	2056	603	2599	762	16.5	23.8	✓	✓	✓	✓	✓	X	X	✓
TOW202	2	17	710	68	768	15mm / 1/2"	2687	788	3396	996	21.6	31.2	✓	✓	✓	✓	✓	X	X	✓
TOW203	2	22	710	68	988	15mm / 1/2"	3478	1020	4396	1289	27.9	40.3	✓	✓	✓	✓	✓	X	X	✓
TOW204	2	26	710	68	1164	15mm / 1/2"	4109	1205	5194	1523	33.0	47.7	✓	✓	✓	✓	✓	X	X	✓
TOW208	3	10	710	100	465	15mm / 1/2"	1947	571	2461	722	16.3	24.4	✓	✓	✓	✓	✓	X	X	X
TOW209	3	13	710	100	599	15mm / 1/2"	2534	743	3203	939	21.2	31.8	✓	✓	✓	✓	✓	X	X	✓
TOW210	3	17	710	100	777	15mm / 1/2"	3311	971	4185	1227	27.7	41.5	✓	✓	✓	✓	✓	X	X	✓
TOW211	3	22	710	100	999	15mm / 1/2"	4286	1257	5418	1589	35.9	53.7	✓	✓	✓	✓	✓	X	X	✓
TOW212	3	26	710	100	1177	15mm / 1/2"	5064	1485	6401	1877	42.4	63.5	✓	<b>✓</b>	<b>✓</b>	✓	✓	X	X	<b>√</b>





TOW216 RAL 9016 Height 710mm 4 Columns, 10 sections



TOW217 RAL 9012 Height 710mm 4 Columns, 13 sections



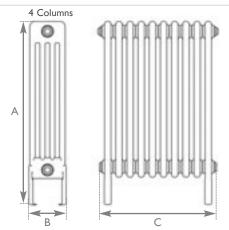
RAL 7037 Height 710mm 4 Columns, 17 sections



RAL 6003 Height 710mm 4 Columns, 22 sections



TOW220 RAL 9011 Height 710mm 4 Columns, 26 sections



### Available In Over 2,000 Painted Colours

**Upto 65% lighter** than cast iron radiators, the Enderby steel radiators are ideal for projects where weight is a crucial factor.

All steel radiators come with a **5 year guarantee** and **Free UK Mainland Delivery** (T&Cs Apply)

Steel radiators can be painted in **over 2,000 colours** from the RAL and Cromadex with a colour match service available.

Code	Number	of	Height		Width	Inlet Size	Delt	a 50	Delta 60		Weight (Kg)				Wall Stays	(Suitable F	itting)			Electric Heating Element
Code	Columns		A (mm)	B (mm)	C (mm)	ITHEC SIZE	BTU's	Watts	BTU's	Watts	Empty	Filled	HAN103	HAN104	HAN205	HAN206	LD055	LD056	RTO035	1200W Output
TOW216	4	10	710	140	460	15mm / 1/2"	2472	725	3125	916	23.5	35.0	✓	✓	✓	✓	X	X	X	X
TOW217	4	13	710	140	592	15mm / 1/2"	3214	943	4062	1192	30.6	45.5	✓	✓	✓	✓	X	Х	X	✓
TOW218	4	17	710	140	768	15mm / 1/2"	4203	1233	5313	1559	40.0	59.5	✓	✓	✓	✓	X	X	X	✓
TOW219	4	22	710	140	988	15mm / 1/2"	5439	1595	6875	2016	51.8	77.0	✓	<b>√</b>	✓	✓	X	Х	X	✓
TOW220	4	26	710	140	1164	15mm / 1/2"	6428	1885	8125	2383	61.2	91.0	<b>√</b>	✓	✓	✓	X	X	X	<b>√</b>



TOW101 Welbourne Chrome Finish Towel Radiator With 8 White Steel Radiator Sections



Chrome Finish Towel Radiator With 6 Victorian Cast Iron Radiator Sections (Shown in F&B Lamp Room Gray)



Copper Finish Towel Radiator
With 6 Victorian Cast Iron Radiator Sections
(Shown in Buttermilk)

#### **Towel Radiators**

Influenced by original Victorian designs, these towel rails are available in a high quality chrome or copper finish.

They come with an integral radiator in cast iron or steel options, offering an attractive and efficient bathroom solution.

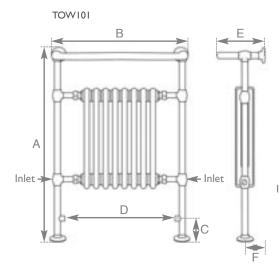
These copper plated towel rails are supplied un-lacquered. You can leave the surface to naturally tarnish over a period of use/time, or maintain the finish using a metal polish. We would recommend Autosol metal polish as being a suitable product to achieve this.

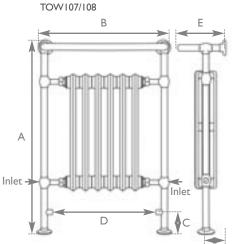


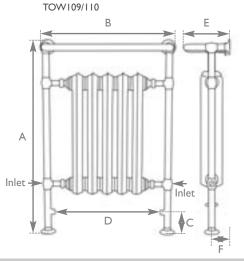
Chrome Finish Towel Radiator With 5 Rococo Cast Iron Radiator Sections (Shown In Foundry Grey)



Copper Finish Towel Radiator With 5 Rococo Cast Iron Radiator Sections (Shown In Hammered Bronze)







Code/Finish				Width	Inlet Pipe	Inlet Pipe	Depth	Inlet Pipe	Dual Fuel	1.1.0	Delt	a 50	Delt	a 60
Copper	Chrome	Description	A (mm)	B (mm)	Centre Height C (mm)	Width D (mm)	From Wall E (mm)	Centre Of Wall Width F (mm)	Compatible	Inlet Size	BTU's	Watts	BTU's	Watts
N/A	TOW101	Floor Mounted Towel Radiator	960	670	105	530	235	90	✓	15mm / 1/2"	2944	862	3730	1093
TOW108	TOW107/F	Floor Mounted Towel Radiator	965	675	105	528	250	100	✓	15mm / 1/2"	1900	557	2407	705
TOWII0	TOW109/F	Floor Mounted Towel Radiator	965	675	105	528	250	100	✓	15mm / 1/2"	1776	520	2250	659





TOW133 Winthorpe Chrome Finish Towel Rail

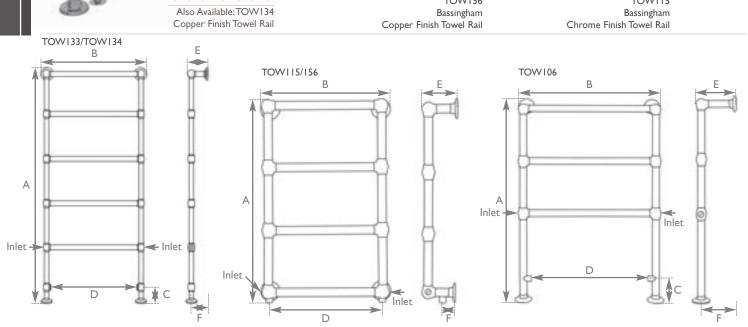








TOW115 Bassingham Chrome Finish Towel Rail



Code/Finish	1	B		Width	Inlet Pipe	Inlet Pipe	Depth	Inlet Pipe	Dual Fuel	1.1.6	Delt	a 50	Delt	a 60
Copper	Chrome	Description	A (mm)	B (mm)	Centre Height C (mm)	Width D (mm)	From Wall E (mm)	Centre Of Wall Width F (mm)	Compatible	Inlet Size	BTU's	Watts	BTU's	Watts
TOW134	TOW133	5 Bar Floor Mounted Towel Rail	1550	600	100	454	130	105	✓	15mm / 1/2"	907	266	1142	335
TOW106	N/A	3 Bar Floor Mounted Towel Rail	965	670	105	525	115	105	✓	15mm / 1/2"	412	120	527	154
TOW156	TOW115	4 Bar Wall Mounted Towel Rail	770	500	N/A	425	130	50	✓	15mm / 1/2"	407	119	521	153





#### The Colossus

An ample framed towel rail, its design is a classic style but with striking knuckles and it boasts 40mm wide tubing that gives it a grand and impressive feel.

The bigger dimensions result in an increased heat output and it is dual fuel compatible.

Carron Towel Rails include **FREE UK Mainland delivery** (Minimum spend and T&Cs apply)

Follow Us On Social Media



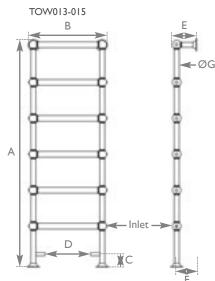


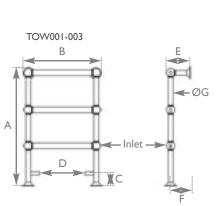


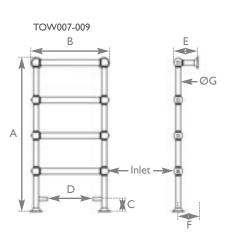












Code/Finish	Code/Finish			Height	Width	Inlet Pipe	Inlet Pipe	Depth	Inlet Pipe	Diameter	Dual Fuel		Delt	a 50	Delta	a 60
Copper	Chrome	Nickel	Description		B (mm)	Centre Height C (mm)	Width D (mm)	E (mm)	Centre Of Wall Width F (mm)		Compatible		BTU's	Watts	BTU's	Watts
TOW001	TOW002	TOW003	3 Bar Floor Mounted Towel Rail	1000	650	105	380	200	150	40	✓	15mm / 1/2"	558	163	714	209
TOW007	TOW008	TOW009	4 Bar Floor Mounted Towel Rail	1300	650	105	380	200	150	40	✓	15mm / 1/2"	717	209	918	268
TOW013	TOW014	TOW015	6 Bar Floor Mounted Towel Rail	1800	650	105	380	200	150	40	✓	15mm / 1/2"	985	288	1261	369





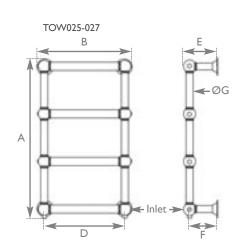


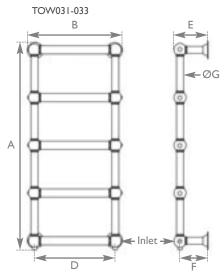
Chrome Finish Towel Rail





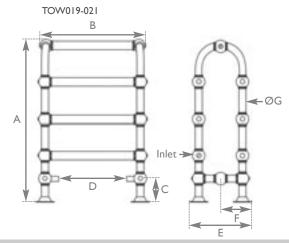
TOW019 Colossus Copper Finish Towel Rail





Code/Finish	Code/Finish		5	Height	Width	Inlet Pipe	Inlet Pipe	Depth	Inlet Pipe	Diameter	Dual Fuel	1.1.6	Delt	a 50	Delt	a 60
Copper	Chrome	Nickel	Description		B (mm)		Width D (mm)	E (mm)	Centre Of Wall Width F (mm)		Compatible	Inlet Size	BTU's	Watts	BTU's	Watts
TOW025	TOW026	TOW027	4 Bar Wall Mounted Towel Rail	1000	600	N/A	500	186	150	40	✓	15mm / 1/2"	673	198	862	253
TOW031	TOW032	TOW033	5 Bar Wall Mounted Towel Rail	1300	600	N/A	500	186	150	40	✓	15mm / 1/2"	824	241	1055	309





Code/Finish	1	Decembring		Height	Width	Inlet Pipe	Inlet Pipe Width	Depth	Inlet Pipe Centre Of Wall	Diameter	Dual Fuel	Intro Cine	Delt	a 50	Delt	a 60
Copper	Chrome	Nickel	Description		B (mm)	Centre Height C (mm)	D (mm)		Width F (mm)	G (mm)	Compatible	Inlet Size	BTU's	Watts	BTU's	Watts
TOW019	TOW020	TOW021	7 Bar Horse Towel Rail	935	625	130	370	350	180	40	✓	15mm / 1/2"	1264	370	1618	474





## Valves

Select from over 10 manual valves in a variety of finishes including Antique Brass, Black Nickel, Satin Nickel, Chrome and Brass. Also available with the added advantage of a thermostatic feature on the 'Crocus and Kingsgrove' styles.

Matching pipe shrouds are also available to match the finish of the valve and are finished in Antique Brass, Black Nickel, Pewter, Satin Nickel, Chrome, Brass and Brushed Brass.

All valves have a 3 year guarantee.

Follow Us On Social Media











Daisy Wheel Manual Valve Chrome Finish, 15mm Inlet, 3/4" Radiator Bush Required

Antiqued Brass Finish, I5mm Inlet,

3/4" Radiator Bush Required



HAN016 Daisy Wheel Manual Valve Satin Nickel Finish, 15mm Inlet, 3/4" Radiator Bush Required

Brass Finish, I5mm Inlet,

3/4" Radiator Bush Required





LD090 Brumpton Manual Valve Brass Finish, 15mm Inlet, 1/2" Radiator Bush Required



LD091 Brumpton Manual Valve Chrome Finish, 15mm Inlet, 1/2" Radiator Bush Required







HAN004 Crocus Wheel Thermostatic Valve Antiqued Brass Finish, 15mm Inlet, 1/2" Radiator Bush Required



HAN003 Crocus Wheel Thermostatic Valve Black Nickel Finish, 15mm Inlet, 1/2" Radiator Bush Required



HAN010



HAN010 Crocus Wheel Manual Valve Satin Nickel Finish, 15mm Inlet, 1/2" Radiator Bush Required



QSS044 Crocus Wheel Manual Valve Chrome Finish, 15mm Inlet, 1/2" Radiator Bush Required





HAN013 Towel Rail Manual Valve Copper Finish, 15mm Inlet, 1/2" Radiator Bush Required



HAN011 Towel Rail Manual Valve Nickel Finish, 15mm Inlet, 1/2" Radiator Bush Required



HAN005 Crocus Wheel Thermostatic Valve Satin Nickel Finish, 15mm Inlet, 1/2" Radiator Bush Required



HAN023 Crocus Wheel Thermostatic Valve Chrome Finish, 15mm Inlet, 1/2" Radiator Bush Required









HAN007 Crocus Wheel Manual Valve Antiqued Brass Finish, 15mm Inlet, 1/2" Radiator Bush Required



Crocus Wheel Manual Valve Black Nickel Finish, I5mm Inlet, 1/2" Radiator Bush Required



LDI17 Telford Manual Valve Satin Nickel Finish, 15mm Inlet, 1/2" Radiator Bush Required



LDII6 Telford Manual Valve Chrome Finish, I5mm Inlet, I/2" Radiator Bush Required







HAN025 Kingsgrove Thermostatic Valve Antique Brass (Lacquered) Finish, 15mm Inlet, 1/2" Radiator Bush Required



HAN026 Kingsgrove Thermostatic Valve Brushed Brass (Lacquered) Finish, I5mm Inlet, I/2" Radiator Bush Required





HAN029 Kingsgrove Thermostatic Valve Satin Nickel Finish, 15mm Inlet, 1/2" Radiator Bush Required



HAN028 Kingsgrove Thermostatic Valve Chrome Finish, 15mm Inlet, 1/2" Radiator Bush Required





HAN027 Kingsgrove Thermostatic Valve Brass (Lacquered) Finish, 15mm Inlet, 1/2" Radiator Bush Required





HAN022 Kingsgrove Thermostatic Valve Copper Finish, 15mm Inlet, 1/2" Radiator Bush Required





Kingsgrove Corner Thermostatic Valve Antique Brass (Lacquered) Finish, 15mm Inlet, 1/2" Radiator Bush Required



Kingsgrove Corner Thermostatic Valve
Pewter Finish, I5mm Inlet,
I/2" Radiator Bush Required

## Corner Valves





HAN033 Kingsgrove Corner Thermostatic Valve Brushed Brass (Lacquered) Finish, 15mm Inlet, 1/2" Radiator Bush Required



HAN034 Kingsgrove Corner Thermostatic Valve Brass (Lacquered) Finish, I5mm Inlet, I/2" Radiator Bush Required





HAN035 Kingsgrove Corner Thermostatic Valve Chrome Finish, 15mm Inlet, 1/2" Radiator Bush Required



HAN036 Kingsgrove Corner Thermostatic Valve Satin Nickel Finish, 15mm Inlet, 1/2" Radiator Bush Required







HAN101 Pipe Sleeve Kit, 130mm Pipe (Height) To Fit 15mm Pipe Chrome Finish



HAN018 Pipe Sleeve Kit, 130mm Pipe (Height) To Fit 15mm Pipe Black Nickel Finish





Pipe Sleeve Kit, 130mm Pipe (Height) To Fit 15mm Pipe Brushed Brass (Lacquered) Finish

LD100 Pipe Sleeve Kit, 130mm Pipe (Height) To Fit 15mm Pipe Brass (Lacquered) Finish

Pipe Sleeve Kit, 130mm Pipe (Height) To Fit 15mm Pipe Antiqued Brass (Lacquered) Finish

LD099 Pipe Sleeve Kit, 130mm Pipe (Height) To Fit 15mm Pipe Antiqued Brass







BWP042 Luxury Air Bleed Valve Chrome Finish



BWP043 Luxury Air Bleed Valve Polished Nickel Finish



BWP044 Luxury Air Bleed Valve Black Nickel Finish



BWP045 Luxury Air Bleed Valve Copper Finish



HAN084 Bleed Nipple Brass Finish



LD110 Bleed Nipple Satin Nickel Finish



LDIII Bleed Nipple Chrome Finish



Safety Bleed Valve - For Use With Electric Heating Elements










Satin With Grey Flex Finish






ELE001/004/007/010 (1200W Output Electric Heating Element)



ELE002/005/008/011 (1500W Output Electric Heating Element)



Code (1200W Output)	Height A (mm)	Width B (mm)	Width C (mm)	Bush Required (Inch)	Finish	Flex Finish
ELE001	125	40	470	1/2	Anthracite	Black
ELE004	125	40	470	1/2	Satin	Grey
ELE007	125	40	470	1/2	Quartz	White
ELE010	125	40	470	1/2	Gold	Gold

Code (15000W Output)	Height A (mm)	Width B (mm)	Width C (mm)	Bush Required (Inch)	Finish	Flex Finish
ELE002	125	40	520	3/4	Anthracite	Black
ELE005	125	40	520	3/4	Satin	Grey
ELE008	125	40	520	3/4	Quartz	White
ELE011	125	40	520	3/4	Gold	Gold


ELI	E003/006/009/012 (2000W Outp	ut Electric Heating Element)
1	2	
	J.	<b>→</b>
В		С

Code (2000W Output)	Height A (mm)	Width B (mm)	Width C (mm)	Bush Required (Inch)	Finish	Flex Finish
ELE003	125	40	570	3/4	Anthracite	Black
ELE006	125	40	570	3/4	Satin	Grey
ELE009	125	40	570	3/4	Quartz	White
ELE012	125	40	570	3/4	Gold	Gold





Wall Stays
















Cast Iron Radiator Cover Granite Top To Fit								
Cast from Radiator Cover				Granite top to Fit				
Code	Width (mm)	Depth (mm)	Height (mm)	Code	Width (mm)	Depth (mm)	Height (mm)	
RX153	1790	320	850	HEF249	1830	345	30	









Cast Iron Radiator Cover				Granite Top To Fit			
Code	Width (mm)	Depth (mm)	Height (mm)	Code	Width (mm)	Depth (mm)	Height (mm)
RX197	900	330	900	HEF252	940	355	30

Cast Iron Radiator Cover				Granite Top To Fit				
Code	Width (mm)	Depth (mm)	Height (mm)	Code	Width (mm)	Depth (mm)	Height (mm)	
RX198	1010	320	850	HEF253	1030	345	30	

Cast Iron Radiator Covers

## Over 300 Stockists Throughout The UK





www.carronheating.co.uk

T: 01400 263 319 | E: sales@carronheating.co.uk